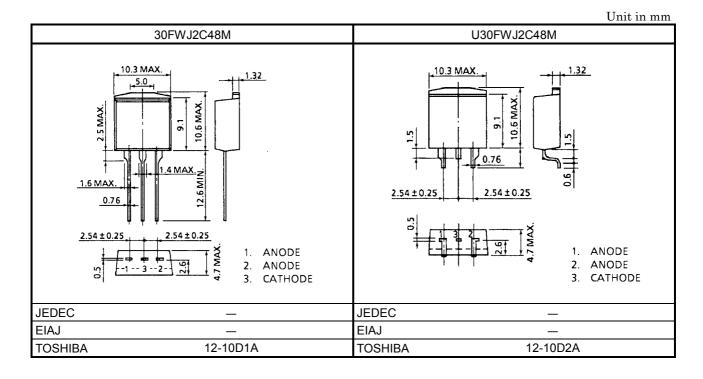
TOSHIBA SCHOTTKY BARRIER RECTIFIER STACK SCHOTTKY BARRIER TYPE

# 30FWJ2C48M,U30FWJ2C48M

LOW FORWARD VOLTAGE SCHOTTKY BARRIER DIODE SWITCHING MODE POWER SUPPLY APPLICATION CONVERTER & CHOPPER APPLICATION

- Peak Forward Voltage  $: V_{FM} \le 0.47V$
- Repetitive Peak Reverse Voltage : V<sub>RRM</sub>=30V
- Average Output Rectified Current : IO=30A
- Low Switching Losses and Output Noise.



TOSHIBA is continually working to improve the quality and reliability of its products. Nevertheless, semiconductor devices in general can malfunction or fail due to their inherent electrical sensitivity and vulnerability to physical stress. It is the responsibility of the buyer, when utilizing TOSHIBA products, to comply with the standards of safety in making a safe design for the entire system, and to avoid situations in which a malfunction or failure of such TOSHIBA products could cause loss of human life, bodily injury or damage to property.
 In developing your designs, please ensure that TOSHIBA products are used within specified operating ranges as set forth in the most recent TOSHIBA products specifications. Also, please keep in mind the precautions and conditions set forth in the "Handling Guide for Semiconductor Devices," or "TOSHIBA Semiconductor Reliability Handbook" etc..

damage to property.
In developing your designs, please ensure that TOSHIBA products are used within specified operating ranges as set forth in the most recent TOSHIBA products specifications. Also, please keep in mind the precautions and conditions set forth in the "Handling Guide for Semiconductor Devices," or "TOSHIBA Semiconductor Reliability Handbook" etc..
The TOSHIBA products listed in this document are intended for usage in general electronics applications (computer, personal equipment, office equipment, measuring equipment, industrial robotics, domestic appliances, etc.). These TOSHIBA products are neither intended nor warranted for usage in equipment that requires extraordinarily high quality and/or reliability or a malfunction or failure of which may cause loss of human life or bodily injury ("Unintended Usage"). Unintended Usage include atomic energy control instruments, airplane or spaceship instruments, transportation instruments, traffic signal instruments, combustion control instruments, all types of safety devices, etc.. Unintended Usage of TOSHIBA products listed in this document shall be made at the customer's own risk.

 The information contained herein is presented only as a guide for the applications of our products. No responsibility is assumed by TOSHIBA CORPORATION for any infringements of intellectual property or other rights of the third parties which may result from its use. No license is granted by implication or otherwise under any intellectual property or other rights of TOSHIBA CORPORATION or others.

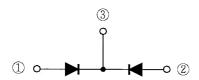
• The information contained herein is subject to change without notice.

000707EAA1

## MAXIMUM RATINGS (Ta = 25°C)

CHARACTERISTIC	SYMBOL	RATING	UNIT	
Repetitive Peak Reverse Voltage	V <sub>RRM</sub>	30	V	
Average Output Rectified Current	Ι <sub>Ο</sub>	30	А	
Peak One Cycle Surge Forward Current (Sine Wave)	IFSM	300 (50 Hz)	A	
		330 (60 Hz)		
Junction Temperature	Тј	-40~125	°C	
Storage Temperature Range	T <sub>stg</sub>	-40~150	°C	

#### POLARITY

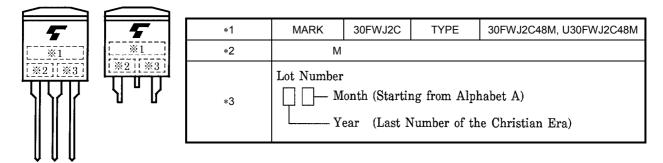


### ELECTRICAL CHARACTERISTICS (Ta = 25°C)

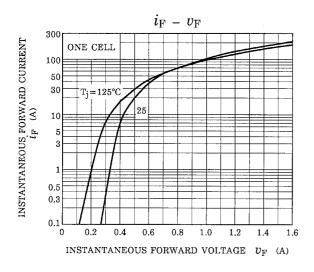
CHARACTERISTIC	SYMBOL	TEST CONDITION	TYP.	MAX.	UNIT
Peak Forward Voltage	V <sub>FM</sub>	I <sub>FM</sub> =15A	-	0.47	V
Repetitive Peak Reverse Current	I <sub>RRM</sub>	V <sub>RRM</sub> =30V		15	mA
Junction Capacitance	Cj	V <sub>R</sub> =10V, f=1.0MHz	820		pF
Thermal Resistance	R <sub>th (j-c)</sub>	DC Total, Junction to Case		1.2	°C/W

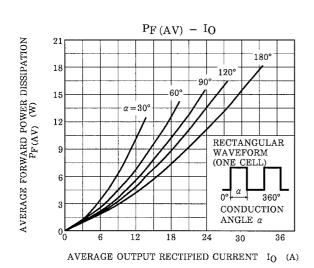
 $V_{FM}$ ,  $I_{RRM}$ ,  $C_j$ : A value of one cell.

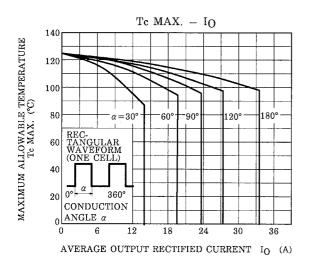
#### MARKING

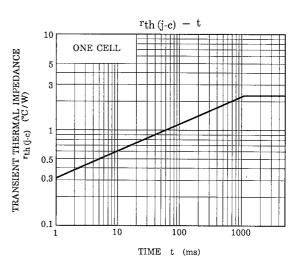


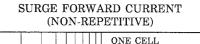
## TOSHIBA



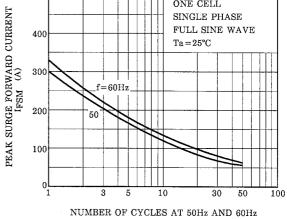


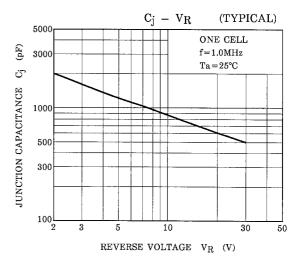






500





# TOSHIBA

